

Spring 2016



Statistical appendix Atradius Payment Practices Barometer

Western Europe – key survey results



Statistical appendix

Western Europe: proportion of total B2B sales made on credit	3
Average payment terms recorded in Western Europe (average days)	4
Western Europe: percentage of respondents reporting late payment by B2B customers (domestic and foreign)	5
Western Europe: proportion of domestic and foreign past due B2B invoices	6
Western Europe: main reasons for payment delays by domestic B2B customers	7
Western Europe: main reasons for payment delays by foreign B2B customers	8
Average DSO recorded in Western Europe	9
Western Europe: expected DSO trend over the next 12 months	10
The greatest challenge to business profitability in 2016 for respondents in Western Europe	11

Connect with Atradius on Social Media







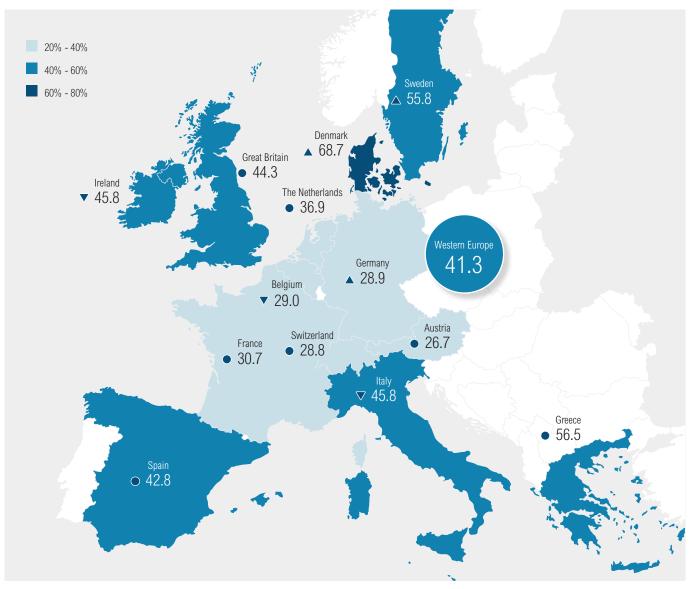
Disclaimer

This report is provided for information purposes only and is not intended as a recommendation or advice as to particular transactions, investments or strategies in any way to any reader. Readers must make their own independent deci-sions, commercial or otherwise, regarding the information provided. While we have made every attempt to ensure that the information contained in this report has been obtained from reliable sources, Atradius is not responsible for any errors or omissions, or for the results obtained from the use of this information. All information in this report is provided 'as is', with no guarantee of completeness, accuracy, timeliness or of the results obtained from its use, and without warranty of any kind, express or implied. In no event will Atradius, its related partnerships or corporations, or the partners, agents or employees thereof, be liable to you or anyone else for any decision made or action taken in reliance on the information in this report or for any consequential, special or similar damages, even if advised of the possibility of such damages.

Copyright Atradius N.V. 2016

If you've found this report useful, why not visit our website www. atradius.com, where you'll find many more Atradius publications focusing on the global economy, including country reports, industry analysis, advice on credit management and essays on current business issues.

Western Europe: proportion of total B2B sales made on credit (domestic and foreign)



Sample: all interviewed companies

 $Source: A tradius\ Payment\ Practices\ Barometer-Spring\ 2016$

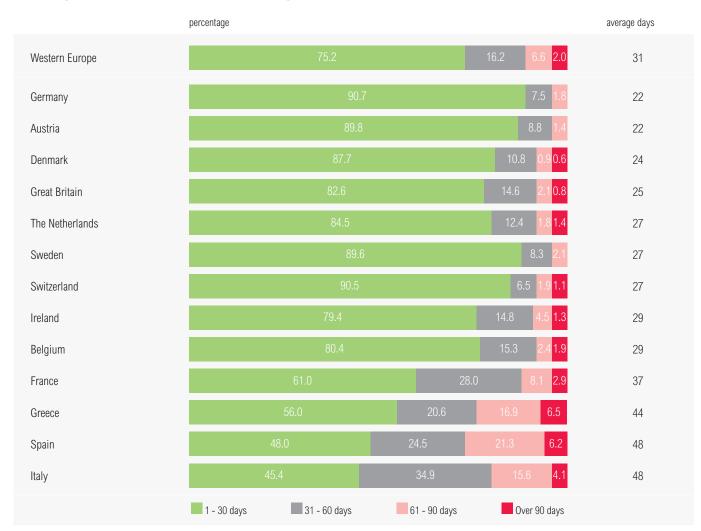
By industry / by business size

		Industry			Business size	
Western Europe	Manufacturing	Wholesale / Retail / Distribution	Services	Micro-enterprises	SMEs	Large enterprises
Domestic	50.8	47.3	40.8	36.2	50.4	46.3
Foreign	42.5	37.5	34.7	28.4	40.3	42.7

Sample: all interviewed companies



Average payment term recorded in Western Europe (average days – domestic and foreign)



Sample: all interviewed companies

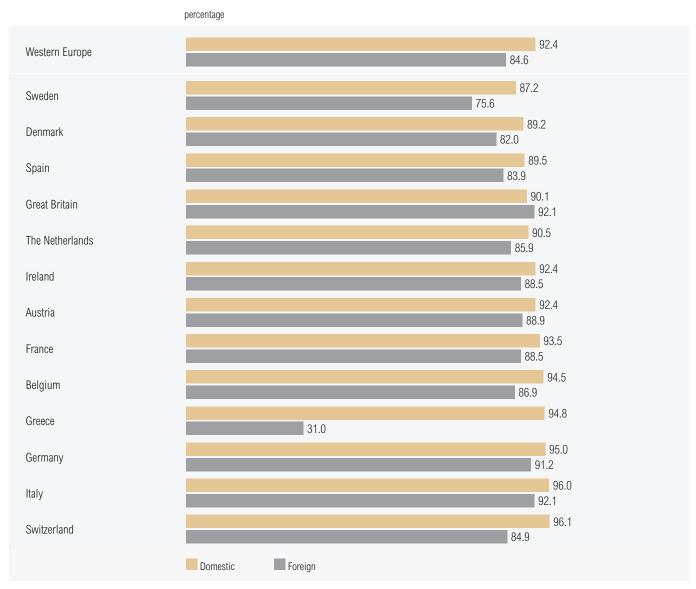
Source: Atradius Payment Practices Barometer — Spring 2016

By industry / by business size

		Industry			Business size	
	Manufacturing	Wholesale / Retail / Distribution	Services	Micro-enterprises	SMEs	Large enterprises
0 to 30 days	67.4%	74.0%	80.0%	83.9%	72.3%	68.5%
31 to 60 days	22.0%	16.6%	14.5%	10.9%	18.4%	21.0%
61 to 90 days	8.9%	7.4%	4.7%	4.6%	8.4%	8.7%
Over 90 days	1.7%	2.0%	0.8%	0.7%	1.0%	1.9%
Avergage days	36	31	29	27	33	35

Sample: all interviewed companies

Western Europe: percentage of respondents reporting late payment by B2B customers (domestic and foreign)



Sample: all interviewed companies

Source: Atradius Payment Practices Barometer — Spring 2016

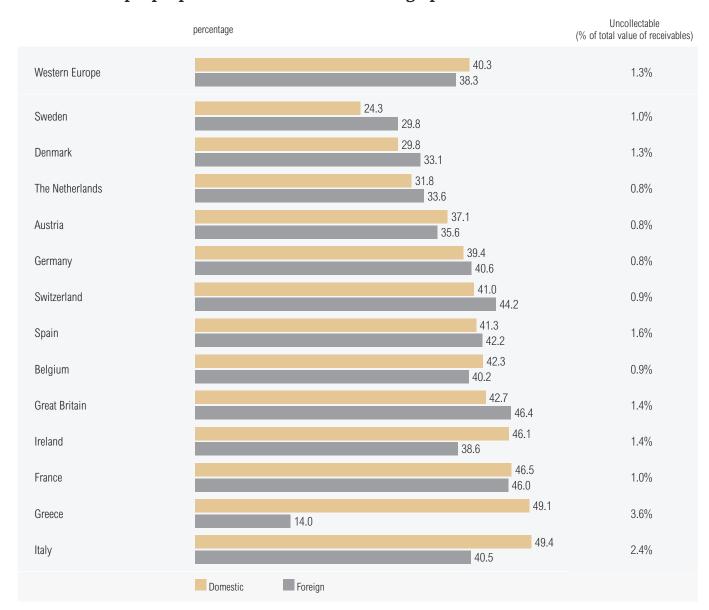
By industry / by business size:

	Industry				Business size	
	Manufacturing	Wholesale / Retail / Distribution	Services	Micro-enterprises	SMEs	Large enterprises
Paid on time	6.2%	6.7%	7.4%	11.2%	5.1%	5.3%
Paid late	93.8%	93.3%	92.6%	88.8%	94.9%	94.7%

Sample: companies with customers on credit



Western Europe: proportion of domestic and foreign past due B2B invoices



Sample: all interviewed companies

Source: Atradius Payment Practices Barometer – Spring 2016

By industry / by business size

	Industry			Business size		
	Manufacturing	Wholesale / Retail / Distribution	Services	Micro-enterprises	SMEs	Large enterprises
Domestic overdue	42.7%	42.5%	37.5%	34.7%	41.9%	45.9%
Foreign overdue	40.2%	40.0%	35.8%	34.9%	38.3%	43.1%
Domestic uncollectable	1.2%	1.3%	0.9%	0.8%	1.3%	1.1%
Foreign uncollectable	0.5%	0.3%	0.2%	0.1%	0.4%	0.6%

Sample: all interviewed companies

Western Europe: main reasons for payment delays by domestic B2B customers

	Insufficient availability of funds	Dispute over quality of goods delivered or service provided	Goods delivered or services provided do not correspond to what was agreed in the contract	Complexity of the payment procedure	Inefficiencies of the banking system	Incorrect information on invoice	Buyer using outstanding debts / invoices as a form of financing	Formal insolvency of the buyer (example: liquidation, receivership, bankruptcy)	Invoice was sent to wrong person
Western Europe	57.9%	15.5%	11.4%	17.2%	12.5%	11.4%	28.2%	15.8%	7.5%
Denmark	26.7%	16.2%	8.7%	26.7%	11.8%	6.8%	50.9%	11.2%	9.3%
Great Britain	49.4%	21.4%	19.1%	25.0%	15.5%	15.5%	26.8%	11.9%	10.1%
Germany	50.5%	22.9%	18.2%	18.8%	11.5%	12.0%	33.3%	17.7%	6.8%
Sweden	52.5%	15.4%	15.4%	18.5%	11.7%	14.2%	27.8%	5.6%	13.0%
France	53.0%	18.4%	11.9%	20.0%	11.9%	13.0%	23.8%	17.3%	7.0%
Switzerland	56.4%	13.3%	3.6%	14.6%	6.7%	7.3%	26.7%	14.6%	8.5%
The Netherlands	57.3%	15.3%	11.3%	12.7%	10.7%	14.7%	34.0%	12.7%	7.3%
Belgium	58.2%	14.3%	11.1%	15.9%	10.6%	11.6%	23.3%	23.3%	5.8%
Austria	58.3%	20.6%	13.1%	17.1%	8.6%	18.9%	26.9%	17.7%	10.9%
Spain	59.5%	10.5%	13.2%	13.7%	17.4%	13.2%	27.4%	24.7%	11.1%
Ireland	62.5%	16.9%	11.9%	20.0%	11.9%	14.4%	30.0%	7.5%	5.0%
Italy	79.8%	12.7%	8.5%	11.7%	10.8%	5.2%	22.1%	17.8%	1.9%
Greece	87.0%	1.4%	0.0%	9.6%	26.0%	2.1%	16.4%	19.2%	0.7%
Industry									
Manufacturing	58.6%	21.4%	13.3%	16.7%	14.5%	10.5%	30.3%	15.4%	6.5%
Wholesale / Retail / Distribution	60.9%	12.8%	13.7%	13.3%	12.5%	9.6%	29.5%	17.9%	5.0%
Services	56.0%	13.9%	9.3%	19.5%	11.6%	12.9%	26.5%	14.8%	9.2%
Business size									
Micro- enterprises	63.5%	6.2%	4.4%	16.1%	10.1%	5.5%	25.5%	13.9%	4.6%
SMEs	56.1%	18.4%	14.1%	16.7%	13.8%	13.1%	29.3%	16.7%	8.3%
Large enterprises	50.4%	28.1%	18.4%	23.7%	13.6%	21.1%	31.1%	16.7%	11.8%

Sample: all interviewed companies (active in domestic markets)

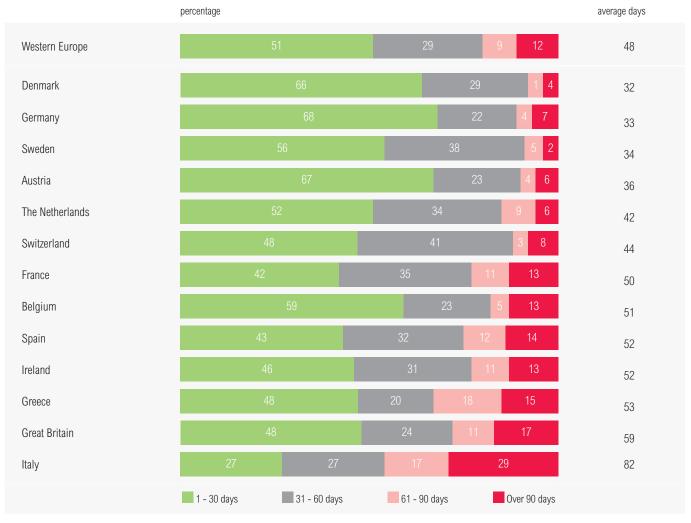


Western Europe: main reasons for payment delays by foreign B2B customers

	Insufficient availability of funds	Dispute over quality of goods delivered or service provided	Goods delivered or services provided do not correspond to what was agreed in the contract	Complexity of the payment procedure	Inefficiencies of the banking system	Incorrect information on invoice	Buyer using outstanding debts / invoices as a form of financing	Formal insolvency of the buyer (example: liquidation, receivership, bankruptcy)	Invoice was sent to wrong person
Western Europe	40.2%	17.4%	16.5%	28.0%	23.1%	15.8%	25.7%	12.5%	8.8%
Denmark	26.2%	11.7%	8.7%	35.0%	27.2%	11.7%	46.6%	7.8%	10.7%
Switzerland	31.8%	14.8%	11.4%	27.3%	15.9%	8.0%	28.4%	13.6%	12.5%
Great Britain	33.3%	21.6%	26.1%	29.7%	36.9%	20.7%	30.6%	13.5%	9.0%
France	33.6%	18.0%	23.8%	29.5%	16.4%	18.9%	18.9%	15.6%	7.4%
Ireland	36.7%	19.3%	11.0%	30.3%	16.5%	21.1%	19.3%	6.4%	15.6%
Spain	37.2%	16.3%	11.6%	29.5%	25.6%	17.1%	16.3%	16.3%	10.1%
Belgium	42.6%	14.0%	17.1%	23.3%	22.5%	16.3%	18.6%	11.6%	8.5%
Sweden	43.7%	18.4%	17.2%	27.6%	25.3%	16.1%	32.2%	6.9%	8.1%
The Netherlands	45.3%	13.7%	10.5%	30.5%	20.0%	13.7%	30.5%	11.6%	9.5%
Germany	45.5%	24.2%	28.0%	24.2%	26.5%	9.9%	31.1%	14.4%	5.3%
Italy	48.3%	17.2%	15.2%	23.5%	22.8%	14.5%	17.2%	13.8%	4.8%
Greece	50.0%	0.0%	5.6%	33.3%	16.7%	5.6%	16.7%	0.0%	0.0%
Austria	51.2%	20.3%	15.5%	28.5%	21.1%	22.0%	28.5%	17.1%	8.1%
Industry									
Manufacturing	42.7%	21.7%	19.0%	28.3%	24.2%	12.7%	27.6%	13.7%	7.3%
Wholesale / Retail / Distribution	39.9%	18.5%	19.8%	22.3%	20.1%	17.9%	24.8%	14.6%	7.4%
Services	38.7%	13.9%	12.9%	31.2%	24.1%	16.7%	24.9%	10.5%	10.5%
Business size									
Micro-enterprises	41.3%	7.5%	7.5%	31.0%	21.4%	10.0%	20.6%	8.2%	8.2%
SMEs	40.1%	18.3%	17.7%	25.7%	23.0%	16.5%	27.0%	12.9%	8.3%
Large enterprises	38.8%	27.9%	24.6%	35.5%	26.2%	21.3%	26.8%	16.9%	12.0%

Sample: all interviewed companies (active in domestic markets)

Average DSO recorded in Western Europe



Sample: all interviewed companies

Source: Atradius Payment Practices Barometer — Spring 2016

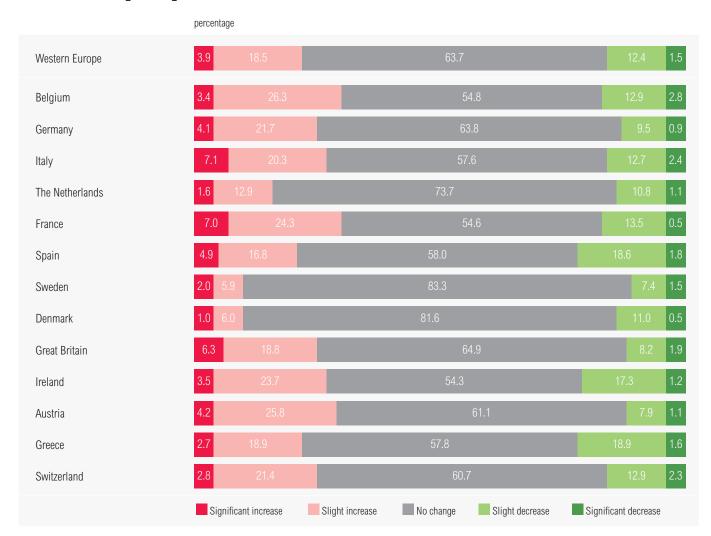
By industry / by business size

	Industry		Business size			
Manufacturing	Wholesale / Retail / Distribution	Services	Micro-enterprises	SMEs	Large enterprises	
48	47	49	46	47	57	

Sample: all interviewed companies



Western Europe: expected DSO trend over the next 12 months



Sample: all interviewed companies

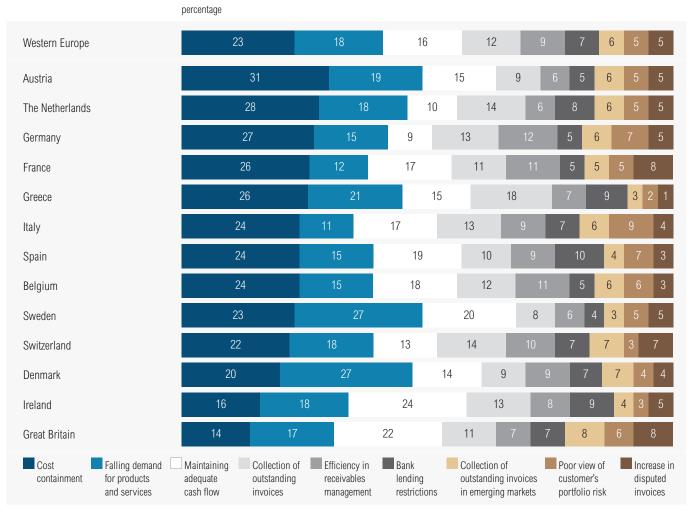
Source: Atradius Payment Practices Barometer – Spring 2016

By industry / by business size

		Industry			Business size	
	Manufacturing	Wholesale / Retail / Distribution	Services	Micro-enterprises	SMEs	Large enterprises
Significant increase	6.0%	3.4%	3.2%	2.3%	4.8%	4.8%
Slight increase	21.0%	19.6%	16.7%	13.8%	20.3%	25.0%
No change	56.8%	61.3%	68.3%	72.1%	60.4%	52.4%
Slight decrease	14.4%	15.0%	10.1%	10.0%	13.3%	15.7%
Significant decrease	1.8%	0.8%	1.7%	1.7%	1.3%	2.0%

Sample: all interviewed companies

The greatest challenge to business profitability in 2016 for respondents in Western Europe



Sample: all interviewed companies (active in domestic and foreign markets)

Source: Atradius Payment Practices Barometer — Spring 2016

By industry / by business size

		Industry		Business size			
	Manufacturing	Wholesale / Retail / Distribution	Services	Micro-enterprises	SMEs	Large enterprises	
Collection of outstanding invoices	12.5%	11.1%	12.0%	11.1%	12.9%	8.9%	
Falling demand	15.6%	17.8%	18.8%	24.1%	14.1%	14.5%	
Bank lending restrictions	6.9%	9.4%	5.2%	6.1%	7.0%	7.4%	
Adequate cash flow	12.8%	14.2%	19.1%	19.7%	15.0%	11.5%	
Cost containment	23.2%	24.8%	22.8%	20.7%	24.8%	26.0%	
Efficiency in receivables management	9.6%	8.7%	8.1%	6.8%	9.4%	11.2%	
Increase in disputed invoices	6.6%	4.5%	4.0%	3.4%	4.9%	8.6%	
Poor view of customer's portfolio risk	6.4%	5.5%	4.3%	4.0%	5.9%	4.8%	
Collection of outstanding invoices	6.6%	4.1%	5.7%	4.1%	6.2%	7.1%	

Sample: all interviewed companies





Postbus 8982 · 1006 JD Amsterdam

The Netherlands

Phone: +31 20 553 9111



info@atradius.com www.atradius.com